

BEEP at Putterham

School Staff Spring 2018



Report created by Panorama Education





Summary

Topic Description	Results	Compa	Comparison	
District Climate	64% 15 since last survey	65% 48%	BEEP Brookline Public Schools	
Educating All Students	88% ▼2 since last survey	82% 71%	BEEP Brookline Public Schools	
Feedback	55% 0 since last survey	71 % 26 %	BEEP Brookline Public Schools	
Professional Learning	52% •9 since last survey	57% 36%	BEEP Brookline Public Schools	
School Climate	89% • 11 since last survey	84% 64%	BEEP Brookline Public Schools	
School Leadership	69% • 18 since last survey	67% 49%	BEEP Brookline Public Schools	
Staff-Family Relationships	91% 17 since last survey	94% 69%	BEEP Brookline Public Schools	
Staff-Leadership Relationships	80% - 11 since last survey	77 % 62 %	BEEP Brookline Public Schools	



Teaching Efficacy

82%

4 5

since last survey

93% BEEP

64% Brookline Public Schools

28 responses



District Climate

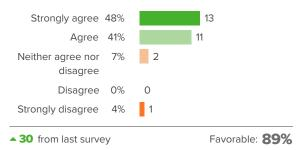
Your average Change 64% since last survey 28 responses

BEEP average: **65**% BEEP

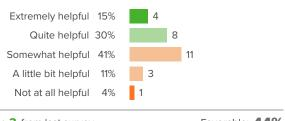
District average: 48% Brookline Public Schools

How did people respond?

Q.1: At work I have the opportunity to do what I do best every day.



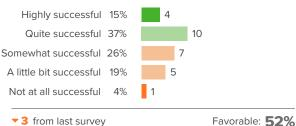
Q.2: How helpful are district leaders in providing the support you need to do your job well?



▲ 3 from last survey

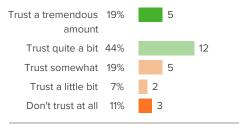
Favorable: 44%

Q.3: How successful are district leaders in communicating important information to staff?



▼3 from last survey

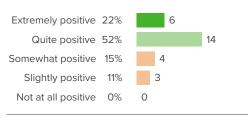
Q.4: To what extent do you trust the district leaders to do what they say they will do?



▲ 18 from last survey

Favorable: 63%

Q.5: Overall, how positive is the working environment in the district as a whole?



▲ 29 from last survey

Favorable: 74%



Educating All Students

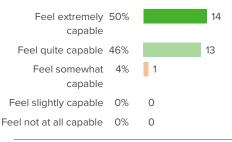


BEEP average: **82%** BEEP

District average: **71%** Brookline Public Schools

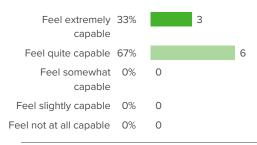
How did people respond?

Q.1: To what extent do you feel capable of interacting with students at this school who are from a different racial and/or cultural background from your own?



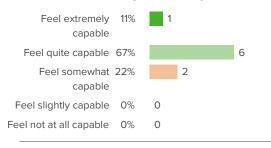
▲1 from last survey Favorable: **96%**

Q.2: When an issue of diversity arises in your class, to what extent do you feel capable of addressing the situation?



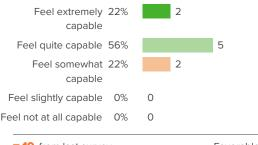
▲ 0 from last survey Favorable: 100%

Q.3: To what extent do you feel capable of incorporating material about people from different racial or cultural backgrounds into your curriculum?



▲3 from last survey Favorable: **78%**

Q.4: To what extent do you feel capable of having conversations about race with your students?



▼ 10 from last survey

Favorable: 78%

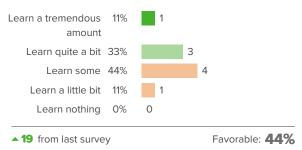


Feedback

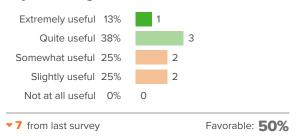
Your average	Change			
55 %	0	BEEP average:		BEEP
28 responses	since last survey	District average:	26%	Brookline Public Schools

How did people respond?

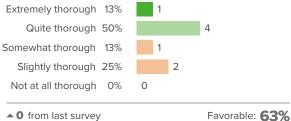
Q.1: How much do you learn from the teacher evaluation processes at your school?



Q.2: How useful do you find the feedback you receive on your teaching?

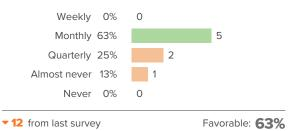


Q.3: At your school, how thorough is the feedback you receive in covering all aspects of your role as a teacher?



▲ 0 from last survey

Q.4: How often do you receive (formal or informal) feedback on your teaching?





Professional Learning

Your average Change

52%

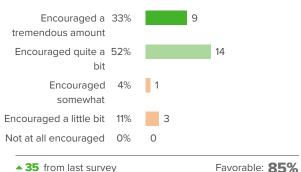
28 responses since last survey

BEEP average: **57%** BEEP

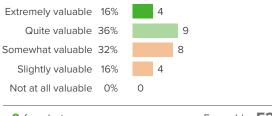
District average: **36%** Brookline Public Schools

How did people respond?

Q.1: At this school, to what extent are your ideas and suggestions for improvement encouraged?



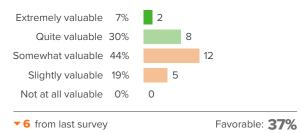
Q.2: How valuable are the professional development opportunities that are organized by this school (or, for BHS teachers, department)?



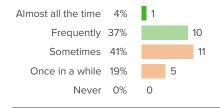
▲ 9 from last survey

Favorable: 52%

Q.3: How valuable are the professional development opportunities that are organized by district staff?



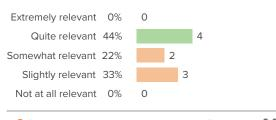
Q.4: How often do your professional development opportunities help you explore new ideas?



▲ 12 from last survey

Favorable: **41%**

Q.5: How relevant have your professional development opportunities been to the content that you teach?



▼ 6 from last survey

Favorable: 44%



School Climate

Your average Change

89%

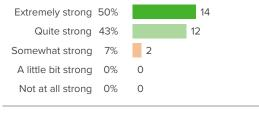
28 responses since last survey

BEEP average: **84%** BEEP

District average: **64%** Brookline Public Schools

How did people respond?

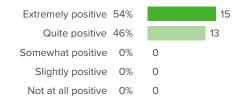
Q.1: To what extent does this school have a strong sense of community?



▲ 29 from last survey

Favorable: 93%

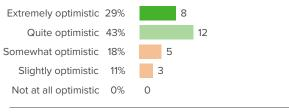
Q.2: Overall, how positive is the working environment at this school?



▲ 14 from last survey

Favorable: 100%

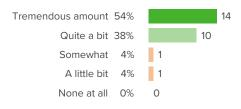
Q.3: How optimistic are you that this school will continue to improve?



▲ 7 from last survey

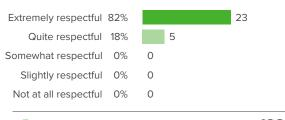
Favorable: 71%

Q.4: To what extent is there a culture of collaboration among educators in their school?



Favorable: 92%

Q.5: How respectful are the relationships between staff and students at this school?



▲ 5 from last survey

Favorable: 100%

Q.6: How well does this school address matters related to students' socioeconomic status?

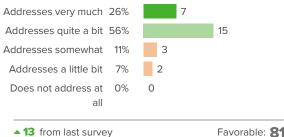


▲ 0 from last survey

Favorable: 82%

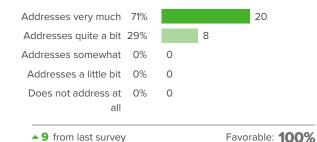


Q.7: How well does this school address matters related to students' race/ethnicity?

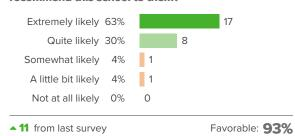


Favorable: 81%

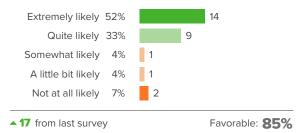
Q.8: How well does this school address matters related to students' disabilities?



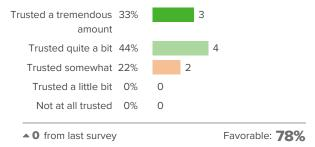
Q.9: If a friend or colleague were looking for a school to send their children, how likely would you be to recommend this school to them?



Q.10: If a friend or colleague were looking for a teaching job, how likely would you be to recommend this school to them?



Q.11: To what extent are teachers at this school trusted to teach in the way they think is best?





School Leadership

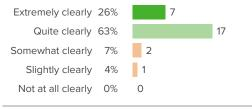
Your average Change 69% since last survey 28 responses

BEEP average:

District average: 49% Brookline Public Schools

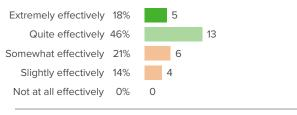
How did people respond?

Q.1: How clearly do school leaders communicate and reinforce their goals for this school?



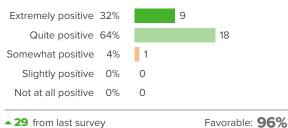
▲ 30 from last survey Favorable: 89%

Q.2: How effectively do school leaders communicate important information to staff?



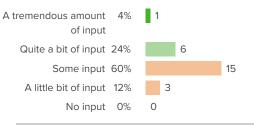
▲ 12 from last survey Favorable: 64%

Q.3: How positive is the culture of this school?



▲ 29 from last survey

Q.4: When the school (or, for BHS teachers, department) makes important decisions, how much input do staff members have?



▲ 3 from last survey Favorable: 28%



Staff-Family Relationships

Your average Change
91%

17

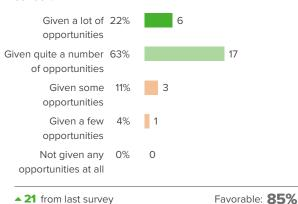
28 responses since last survey

BEEP average: 94% BEEP

District average: **69%** Brookline Public Schools

How did people respond?

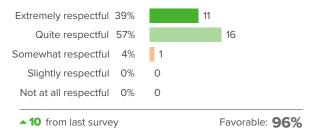
Q.1: To what extent are parents/guardians given opportunities to be meaningfully involved at this school?



Q.2: How successful is this school in communicating with students' families?



Q.3: At this school, how respectful are the parents towards you?





Staff-Leadership Relationships

Your average Change since last survey 28 responses

BEEP average: **BEEP**

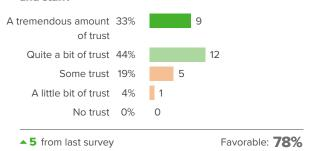
District average: **62%** Brookline Public Schools

How did people respond?

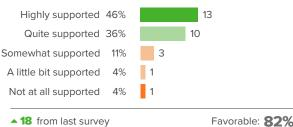
Q.1: How respectful are this school's leaders towards you?



Q.2: How much trust exists between school leaders and staff?

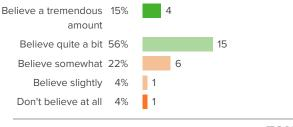


Q.3: To what extent do you feel supported by this school's leaders?



Favorable: 82%

Q.4: To what extent do you believe this school's leaders will do what they say they will do?



▲8 from last survey



Teaching Efficacy

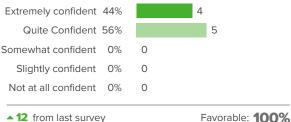


BEEP average: 93% BEEP

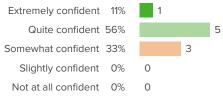
District average: **64%** Brookline Public Schools

How did people respond?

Q.1: How confident are you that you can meet the learning needs of students with disabilities?



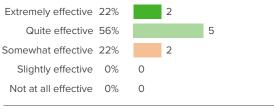
Q.2: How confident are you that you can move through material at a pace that works well for each of your students?



▼ 21 from last survey

Favorable: 67%

Q.3: How effective do you think you are at managing particularly disruptive classes?

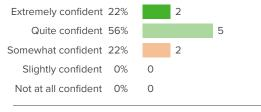


▲3 from last survey

▲ 28 from last survey

Favorable: 78%

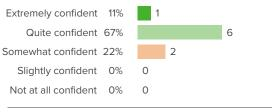
Q.4: How confident are you that you can engage students who typically are not motivated?



▼ 10 from last survey

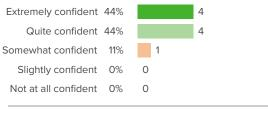
Favorable: 78%

Q.5: How confident are you that you can meet the learning needs of students whose first language is not English?



Favorable: 78%

Q.6: How confident are you that you can meet the learning needs of your most advanced students?



▲ 14 from last survey

Favorable: 89%





Other questions

How did people respond?

